Emergency Evacuation Plan and Fire Alarm Instructions

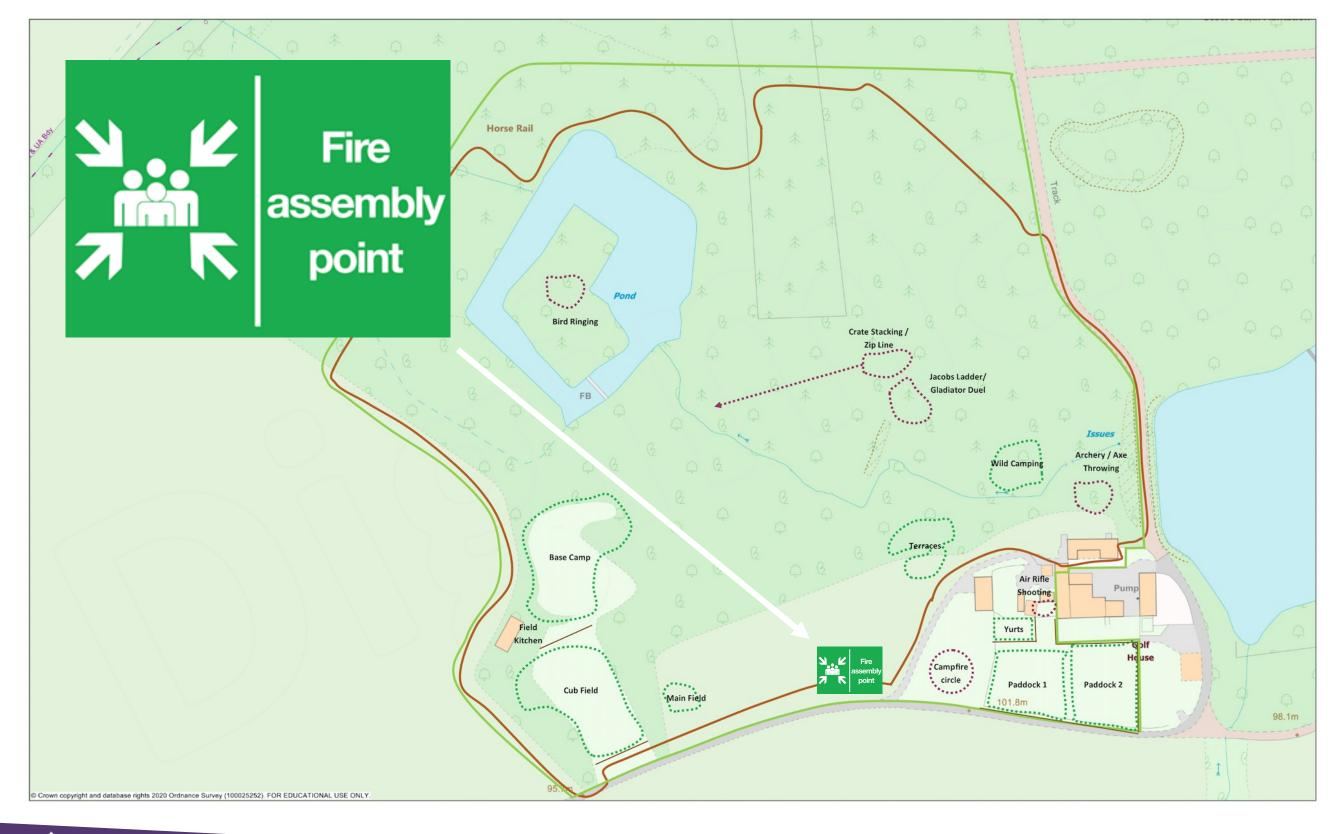


- 1. If the Fire Alarm sounds you must evacuate the building immediately! Directing everyone to the assembly point at the Flagpole on the main field.
- 2. Call 999 and ask for the Fire service. Please liaise with the Duty Warden. There is a landline telephone in the Wardens Den.
- 3. If the Fire Alarm has been set off by accident or there is an error, please follow this procedure:
 - Liaise with the Duty Warden
 - They will:
 - Firstly they will gently press 'Silence Alarm' on the Fire Alarm Control Panel
 - Secondly gently press 'Reset'
 - Finally gently press 'Alt' followed by 514, this will reset the alarm.
- Please note: the Fire Alarm Control Panel has soft touch button that only need pressing gently. If you press them firmly it is likely to damage the touch buttons.



Fire Assembly Point

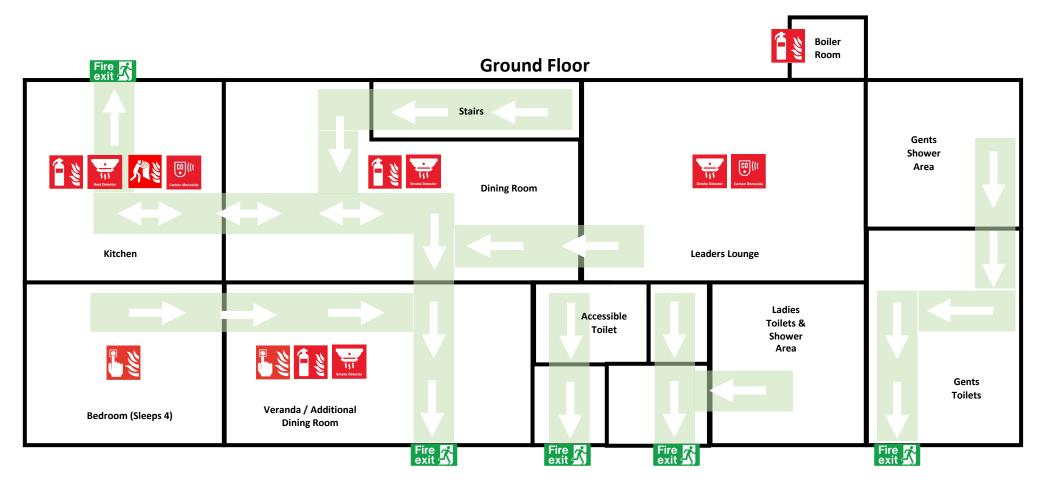


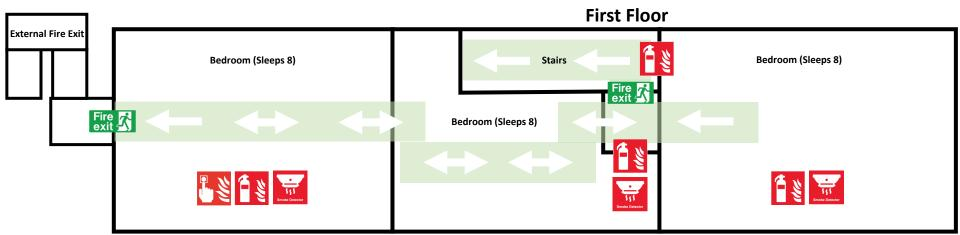




Golf House Evacuation and Fire Alarm Plan











Fire Alarm System and Fire Fighting Equipment **Inspections**



Hawkins Drive, Bridgtown, Cannock, WS11 0XT	FIRE & SECURITY	Tel: 01902 722721 Head Office: 03301 239002 sales@diamondfire.co.uk www.diamondfire.co.uk					
	Fire Alarm System						
Inspection & Maintenance Certificate							
Certificate for the fire alarm service	at: Patshull Scout Club						
Protected Premises Address: The carrier 3BB	rown estate, off patshull lane ined undefined, Albrighton, W	olverhampton, Wolverhampton, WV7					
Type of System: L1 L2 L3	L4 L5 P1 P2 M X						
Type of Service: 6 Monthly Routine 1		. (7)					
particulars of which are set out below, knowledge and belief with the recom	sponsible (as indicated by my/our signature below) for the s CERTIFY teh the said work for which I/we have been respo- mendations of Clause 45 of BS 5839-1:2017 quarterly ins, a t over a 12 month period (delete as applicable) exceptor v. rv.	mplies to the best og my/our of vented batteries/periodic					
Engineer's Name:	- 3	osition:					
Ben Bruton-Holmes		Ingineer					
For and behalf of: Diamond Fire &	Security Ltd Address: H kins Drive, Bridgto	wn, Cannock, WS11 0XT					
BAFE Issuing Firm & Reg No: 10	BAFE C rrigate of Compliance N	No: NONE					
Date of Last Maintenance: Octobe	r 2022 Test Date: Febru ry 2023 Expire Date	e & Next Due: October 2023					
Docket No. 36833	Site ID No. 15137						
	39 39 39 39 39 39 39 39 39 39 39 39 39 3	N/A Months.					
certify the maintenance work ident	ated Fi" in spect of Fire Detection & Fire Alarm Systen fied ve complies with the standard or code of Practice i scurently laid down within the SP203-1 Certification Sche	dentified in the above schedule and					
	s inited to the system described below - Extent of system	•					
Variations from the recomm. dations	of clause 45 of BS 5839-1:2017 for periodic or annual inspe						
Trading name: Diamond Fire and Security. Registered name: Diamond Fire Extinguish Registered in England & Wales 3882283 OF 9.1	ers Ltd SSAIB FINANCE FORWARD FORWA	S & Constructionline					

Bridgtown, Cannock, WS11 0XT





Tel: 01902 722721 sales@diamondfire.co.uk

CERTIFICATE MAINTENANCE

FIRE FIGHTING EQUIPMENT

THIS CERTIFICATE CONFIRMS THAT DIAMOND FIRE & SECURITY LTD HA. * C. M. LETED THE ANNUAL SERVICE OF YOUR FIRE FIGHTING EQUIPMENT AS LISTED BELOW TO BRITIS. STANDARD 5306 PART 3 AND

Glyn North Responsible Person Invoice No Expires End Of October 2023 Customer No. Customer Name: Patshull Scout Club The crown estate, off patshull lane i. I andefined, Albrighton, Wolverhampton, Wolverhampton, Address: United Kingdom WV7 3BB Postcode:

	WATE	FOAM	POWDER	CO2
QTY	i NL	NINE	TWO	ONE
	VE. CHEMICAL	FIRE BLANKETS	HOSES	SCREAMER ALARMS
QTY	NONE	THREE	NONE	NONE

Routine inspection by RESPONSIBLE PERSON.

The RESPONSIBLE PERSON should carry out visual inspections on all extinguishers regularly. The visual inspections should be carried out at least monthly. When circumstances require, inspections should be carried out more frequently. When carrying out these visual inspections, it should be ensures that: A. Each extinguisher is correctly located in the designated place; B. Each extinguisher is unobstructed and visible; C. The operating instructions of each extinguisher are clean and legible and face outwards; D. Each extinguisher has not been operated and is not obviously damaged or has any missing parts; E. The reading of any pressure gauge or indicator fitted to an extinguisher is within operational and safety limits; F. The seals and tamper indicators of each extinguisher are not broken or missing. The responsible person should record the results of these visual inspections and arrange for corrective action, where necessary, by a competent person. In the event of doubt, the responsible person should arrange for a competent person to examine the extinguisher

Tradina name: Diamond Fire and Security istered in England & Wales 3882283 QS/COM/002









Fire Alarm System inspected every 6 months

Fire Fighting Equipment inspected every 12 months

